Suburb Profile Report Cringila NSW 2502

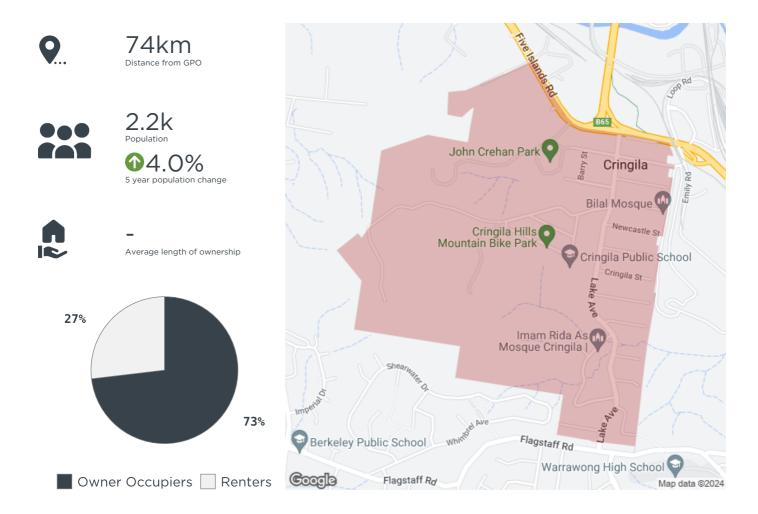
Prepared on 01 April 2024 for Dimosons

Prepared by Dimosons | | 02 4258 0088









The size of Cringila is approximately 1.8 square kilometres. It has 5 parks covering nearly 6.2% of total area. The population of Cringila in 2011 was 2,114 people. By 2016 the population was 2,199 showing a population growth of 4.0% in the area during that time. The predominant age group in Cringila is 0-9 years. Households in Cringila are primarily couples with children and are likely to be repaying \$1400 - \$1799 per month on mortgage repayments. In general, people in Cringila work in a labourer occupation. In 2011, 74.5% of the homes in Cringila were owner-occupied compared with 68.5% in 2016. Currently the median sales price of houses in the area is \$635,000.

Total dwellings	Total new listings*	Median Value	Total number currently listed
728	17	\$668,462	2
47	1	\$578,055	0

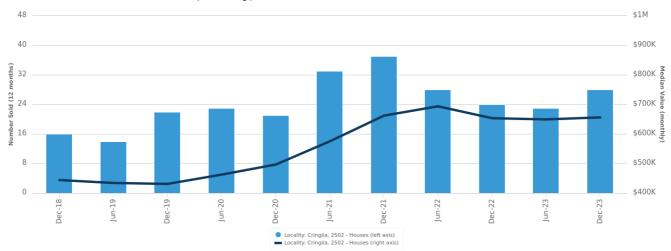
^{*}Total number of unique properties listed for sale over the past 12 months.





Houses: For Sale

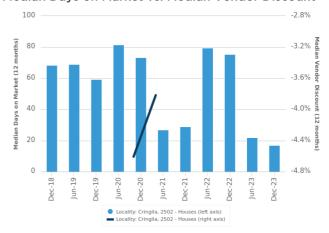
Number Sold vs. Median Value (monthly)



Change in Median Value

40.0% 30.0% 20.0% 10.0% -1

Median Days on Market vs. Median Vendor Discount





\$\$\$
Upper Quartile Price*

\$711,875

The 75th percentile sale price of sales over the past 12 months within the suburb.

\$\$ Median Price*

\$635,000

The middle sale price of all transactions recorded over the past 12 months within the suburb. Note that sale prices lower than \$10,000 and higher than \$80,000,000 are excluded from the analysis.

\$
Lower Quartile Price*

\$587,500

The 25th percentile sale price of sales over the past 12 months within the

^{*}Statistics are calculated over a rolling 12 month period





Houses: Market Activity Snapshot

On The Market

Recently Sold









42 Lake Avenue Cringila NSW 2502

Listed on 26 Mar 2024 AUCTION



There are no recently sold 2 bedroom Houses in this suburb







There are no 3 bedroom Houses on the market in this suburb



17 Cringila Street Cringila NSW 2502









Sold on 09 Nov 2023 \$550,000



BEDROOMS





There are no 4 bedroom Houses on the market in this suburb



13 Cringila Street Cringila NSW 2502

Sold on 02 Nov 2023 \$620,000*





Sold on 21 Oct 2023 \$0







= number of houses currently On the Market or Sold within the last 6 months

*Agent advised

01 April 2024

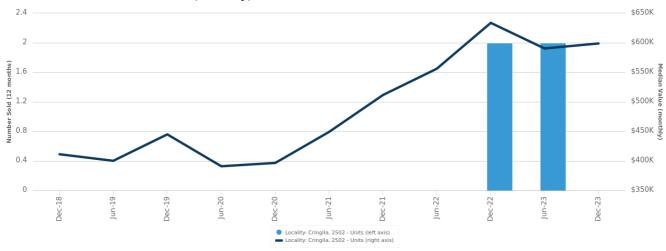
Page 4



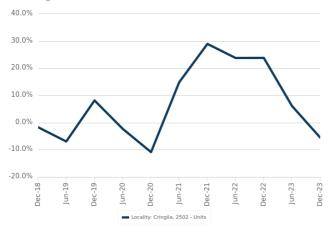
U

Units: For Sale

Number Sold vs. Median Value (monthly)



Change in Median Value







Units: Market Activity Snapshot

On The Market

Recently Sold







There are no 1 bedroom Units on the market in this suburb

There are no recently sold 1 bedroom Units in this suburb







There are no 2 bedroom Units on the market in this suburb

There are no recently sold 2 bedroom Units in this suburb







There are no 3 bedroom Units on the market in this suburb

There are no recently sold 3 bedroom Units in this suburb



= number of units currently On the Market or Sold within the last 6 months





Houses: For Rent







Houses: Rental Activity Snapshot

For Rent

There are no 2 bedroom Houses for rent in this suburb



64 Lake Avenue Cringila NSW 2502

Listed on 27 Mar 2024 \$500/W











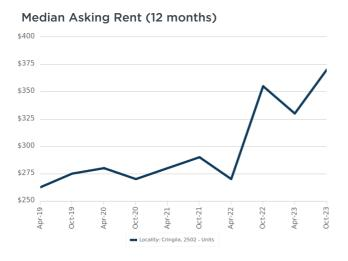
There are no 4 bedroom Houses for rent in this suburb



= number of houses observed as On the Market for Rent within the last month









Units: Rental Activity Snapshot



There are no 1 bedroom Units for rent in this suburb



There are no 3 bedroom Units for rent in this suburb



= number of units observed as On the Market for Rent within the last month

01 April 2024 Page 8

- 3



DISCLAIMER

Copyright

This publication reproduces materials and content owned or licenced by CoreLogic and may include data, statistics, estimates, indices, photographs, maps, tools, calculators (including their outputs), commentary, reports and other information (CoreLogic Data).

CoreLogic Standard Disclaimer

The CoreLogic Data provided in this publication is of a general nature and should not be construed as specific advice or relied upon in lieu of appropriate professional advice.

While CoreLogic uses commercially reasonable efforts to ensure the CoreLogic Data is current, CoreLogic does not warrant the accuracy, currency or completeness of the CoreLogic Data and to the full extent permitted by law excludes liability for any loss or damage howsoever arising (including through negligence) in connection with the CoreLogic Data.

This publication contains data and statistics provided by the Australian Bureau of Statistics, available at http://www.abs.gov.au/ and reproduced under Creative Commons Attribution 2.5 http://creativecommons.org/licenses/by/2.5/au/legalcode.

Mapping Data

A map showing an area or boundaries of a property is indicative only and may not be complete or accurate.

State and Territory Data

Contains property sales information provided under licence from the Land and Property Information ("LPI"). RP Data Pty Ltd trading as CoreLogic is authorised as a Property Sales Information provider by the LPI.

If you have any questions or concerns about the information in this report, please contact our customer care team.

Within Australia: 1300 734 318 Outside Australia: (+61) 7 3114 9999 Email us:customercare@corelogic.com.au