
Suburb Profile Report

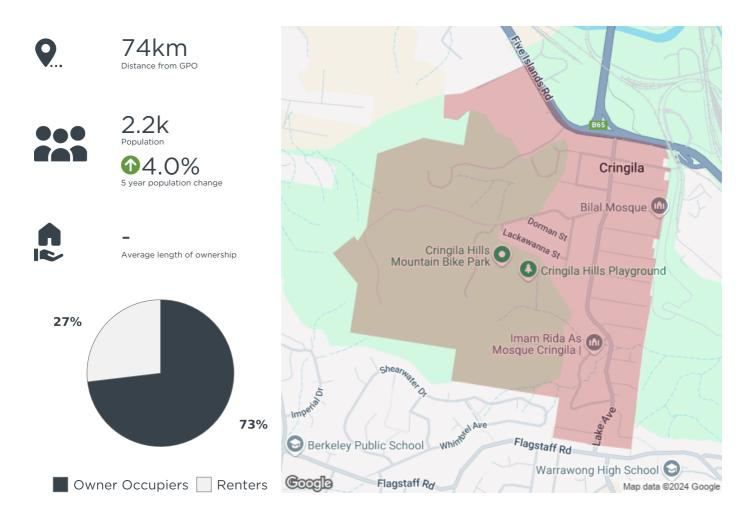
Cringila NSW 2502

Prepared on 02 December 2024 for Dimosons Real Estate

Prepared by Mitch Walkerden | | 02 4258 0088

CoreLogic





The size of Cringila is approximately 1.8 square kilometres. It has 5 parks covering nearly 6.2% of total area. The population of Cringila in 2011 was 2,114 people. By 2016 the population was 2,199 showing a population growth of 4.0% in the area during that time. The predominant age group in Cringila is 0-9 years. Households in Cringila are primarily couples with children and are likely to be repaying \$1400 - \$1799 per month on mortgage repayments. In general, people in Cringila work in a labourer occupation. In 2011, 74.5% of the homes in Cringila were owner-occupied compared with 68.5% in 2016. Currently the median sales price of houses in the area is \$685,000.

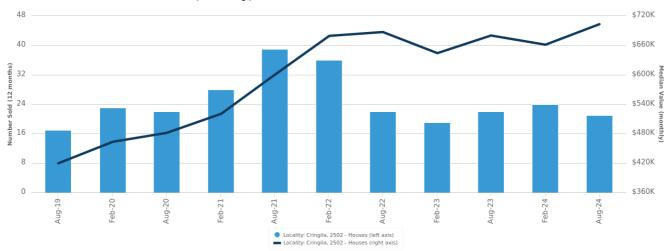
Total dwellings	Total new listings*	Median Value	Total number currently listed
730	9	\$709,704	O
46	1	\$602,094	O

^{*}Total number of unique properties listed for sale over the past 12 months.

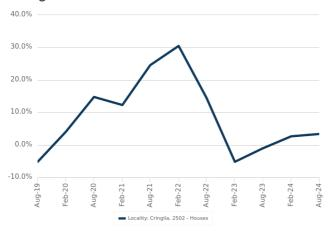


Houses: For Sale

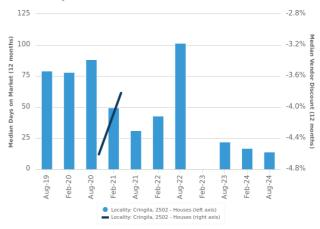
Number Sold vs. Median Value (monthly)



Change in Median Value



Median Days on Market vs. Median Vendor Discount





\$\$\$

\$775,000

The 75th percentile sale price of sales over the past 12 months within the suburb.

\$\$ Median Price*

\$685,000

The middle sale price of all transactions recorded over the past 12 months within the suburb. Note that sale prices lower than \$10,000 and higher than \$80,000,000 are excluded from the analysis.

\$
Lower Quartile Price*

\$550,000

The 25th percentile sale price of sales over the past 12 months within the suburb.

^{*}Statistics are calculated over a rolling 12 month period



Houses: Market Activity Snapshot

On The Market









There are no 2 bedroom Houses on the market in this suburb



3 Gorrell Street Cringila NSW 2502



Sold on 21 Oct 2024 \$650,000





6 Lockwood Street Cringila NSW 2502



Sold on 06 Sep 2024 \$700,000









There are no 3 bedroom Houses on the market in this suburb



83 Lake Avenue Cringila NSW 2502



Sold on 21 Oct 2024 Not Disclosed









82 Lake Avenue Cringila NSW 2502



Sold on 20 Sep 2024 \$620,000









There are no 4 bedroom Houses on the market in this suburb



99 Lake Avenue Cringila NSW 2502



Sold on 09 Aug 2024 \$0

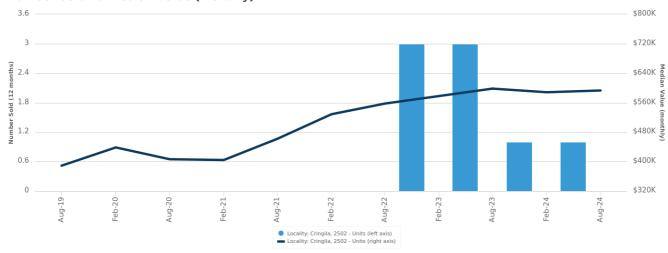




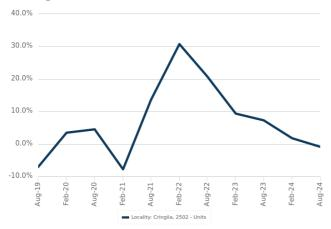
= number of houses currently On the Market or Sold within the last 6 months

Units: For Sale

Number Sold vs. Median Value (monthly)



Change in Median Value





Units: Market Activity Snapshot

On The Market

Recently Sold







There are no 1 bedroom Units on the market in this suburb

There are no recently sold 1 bedroom Units in this suburb







There are no 2 bedroom Units on the market in this suburb

There are no recently sold 2 bedroom Units in this suburb







There are no 3 bedroom Units on the market in this suburb

There are no recently sold 3 bedroom Units in this suburb



= number of units currently On the Market or Sold within the last 6 months





Houses: For Rent



Locality: Cringila, 2502 - Houses





\$350

Aug-19-

Houses: Rental Activity Snapshot

For Rent





There are no 2 bedroom Houses for rent in this suburb







46 Lake Avenue Cringila NSW 2502

Listed on 29 Nov 2024 \$600/W











142 Lake Avenue Cringila NSW 2502

Listed on 02 Dec 2024 \$570/W





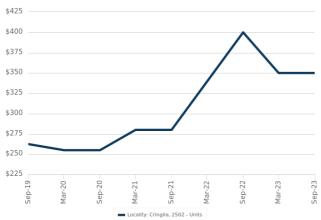


= number of houses observed as On the Market for Rent within the last month



Units: For Rent





Indicative Gross Rental Yield (12 months)





Units: Rental Activity Snapshot







There are no 1 bedroom Units for rent in this suburb







There are no 2 bedroom Units for rent in this suburb





There are no 3 bedroom Units for rent in this suburb



= number of units observed as On the Market for Rent within the last month



DISCLAIMER

Copyright

This publication reproduces materials and content owned or licenced by RP Data Pty Ltd trading as CoreLogic Asia Pacific (CoreLogic) and may include data, statistics, estimates, indices, photographs, maps, tools, calculators (including their outputs), commentary, reports and other information (CoreLogic Data).

© Copyright 2024. CoreLogic and its licensors are the sole and exclusive owners of all rights, title and interest (including intellectual property rights) the CoreLogic Data contained in this publication. All rights reserved.

CoreLogic Standard Disclaimer

The CoreLogic Data provided in this publication is of a general nature and should not be construed as specific advice or relied upon in lieu of appropriate professional advice.

While CoreLogic uses commercially reasonable efforts to ensure the CoreLogic Data is current, CoreLogic does not warrant the accuracy, currency or completeness of the CoreLogic Data and to the full extent permitted by law excludes liability for any loss or damage howsoever arising (including through negligence) in connection with the CoreLogic Data.

This publication contains data and statistics provided by the Australian Bureau of Statistics, available at http://www.abs.gov.au/ and reproduced under Creative Commons Attribution 2.5 http://creativecommons.org/licenses/by/2.5/au/legalcode.

Mapping Data

A map showing an area or boundaries of a property is indicative only and may not be complete or accurate.

State and Territory Data

Contains property sales information provided under licence from the Valuer General New South Wales. RP Data Pty Ltd trading as CoreLogic Asia Pacific is authorised as a Property Sales Information provider by the Valuer General New South Wales.

If you have any questions or concerns about the information in this report, please contact our customer care team.

Within Australia: 1300 734 318
Outside Australia: (+61) 7 3114 9999
Email us:customercare@corelogic.com.au